

DS-3E0516P-O Gigabit PoE Switch



DS-3E0516P-O provides eight gigabit PoE RJ45 ports and eight gigabit RJ45 ports, which support line speed forwarding. With simple and mini exquisite body, the switch is plug and play and easy to use, suitable for small-scale monitoring and other simple network environments such as home, school, dormitory, and office.

- 8 × 1 Gbps PoE port,8 × 1 Gbps RJ45 port
- Gigabit PoE and non-PoE ports for multiple use
- Plug-and-play with easy connection
- Built to last with a rugged metal case
- Desktop/Wall-mounted installation available for any work environment



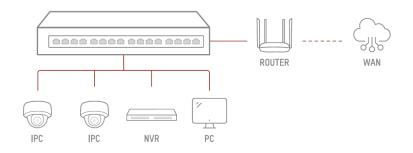
Specification

Model		DS-3E0516P-O
Network Parameters	Ports	8 × 1 Gigabit PoE port,8 × 1 Gigabit RJ45 port
	MAC Address Table	8 K
	Switching Capacity	32 Gbps
	Packet Forwarding Rate	23.81 Mpps
	Internal Cache	4.1 Mbits
PoE Power Supply	PoE Power Pin	End-span: 1/2(-), 3/6(+)
	PoE Port	PoE: Ports 1 to 8
	Max. Port Power	30 W
	PoE Standard	IEEE 802.3at,IEEE 802.3af
	PoE Power Budget	110 W
	Shell	Metal material, fan-free design
	Net Weight	1.418 kg (2.204 lb)
General	Gross Weight	0.62 kg (1.37 lb)
	Dimensions (W × H × D)	286.0 mm × 103.35 mm × 27.8 mm (11.26'' × 4.07'' × 1.09'')
	Operating Temperature	0 °C to 40 °C (32 °F to 104 °F)
	Storage Temperature	-40 °C to 85 °C (-40 °F to 185 °F)
	Operating Humidity	5% to 95% (no condensation)
	Power Supply	54 V DC, 2.22 A
	Surge Protection	6 kV
Approval	EMC	CE-EMC (EN 55032: 2015+A11: 2020, EN IEC 61000-3-2: 2019, EN 61000-3-3:
		2013+A1: 2019, EN 50130-4: 2011+A1: 2014, EN 55035: 2017+A11: 2020)
	Safety	UL (UL 60950-1),CB (AMD1:2009, AMD2:2013, IEC 62368-1: 2014 (Second Edition),
		CE-LVD (EN 62368-1: 2014+A11: 2017)
	Chemistry	CE-RoHS (2011/65/EU), WEEE (2012/19/EU), Reach (Regulation (EC) No.1907/2006)

Available Model

DS-3E0516P-O

Typical Application

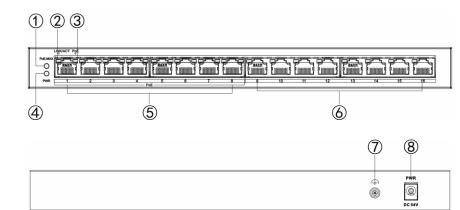




Physical Interface



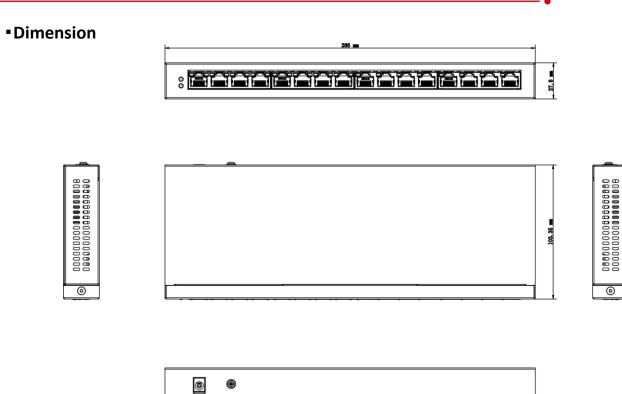
Rear Panel

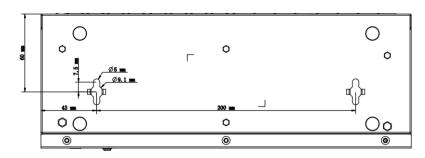


No. Indicator/Port

No.	Indicator/Port	Description
1	PoE-MAX Indicator	 Solid on/Flashing: The output power of the switch is about to reach or has reached the upper limit. The power supply may be abnormal if more devices are connected. Unlit: The switch does not supply power to a powered device (PD), or supplies power to a PD normally and its output power does not reach the upper limit. (About five seconds after the output power of the switch returns to normal, the PoE-MAX indicator will be unlit.)
2	LINK/ACT Indicator	 Solid on: The port is connected. Flashing: The port is transmitting data. Unlit: The port is disconnected or connection is abnormal.
3	PoE Indicator	 Solid on: The switch supplies power to a PD normally. Unlit: The switch is disconnected from a PD or power supply is abnormal.
4	PWR Indicator	 Solid on: The switch is powered on normally. Unlit: No power supply is connected or power supply is abnormal.
(5)	Gigabit PoE RJ45 Port	Used for connection to a PD via a network cable.
6	Gigabit RJ45 Port	Used for connection to another device via a network cable.
7	Grounding Terminal	Used for connection to a grounding cable to protect the switch from lightning.
8	Power Supply	Use the attached power adapter or power cord to connect the switch to a socket.







Headquarters

No.555 Qianmo Road, Binjiang District, Hangzhou 310051, China T +86-571-8807-5998 www.hikvision.com

Follow us on social media to get the latest product and solution information.





HikvisionHQ





Hikvision Corporate Channel



©Hikvision Digital Technology Co., Ltd. 2023 I Data subject to change without notice I